

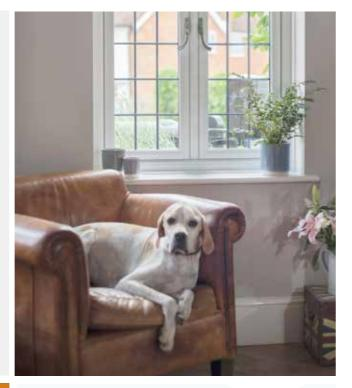
GALLERY<sup>44</sup> COMPOSITE DOOR COLLECTION

## **INTRODUCING** THE GALLERY COMPOSITE DOOR

#### Make A Statement

Whether you're returning home from a busy day or welcoming a visitor, you want your front door to create a great first impression so only the most stunning doors feature in our collection.

Take inspiration from our contemporary and traditional door styles to choose the look which compliments your home. Bold colours, finished to modern technical standards will not only enhance the appearance of your home but require virtually no maintenance so you can relax in the knowledge that the hard work has been done for you.





**FITTED AS STANDARD** 

Home Defence System

#### **Make An Entrance**

Let your door really make an entrance by selecting stylish accessories. Handles can be fitted in either modern handle positions or choose a more traditional door pull fitted centrally together with the heritage lock position.

Stunning glazing options allow you to flood your hallway with light, compliment the colour of the door with coloured glass, or maintain your privacy by choosing a solid door panel.

No need to worry about heat loss either as our doors are well insulated and we only use the most energy efficient glass.



Our Composite Door Collection is a complete range of thermally efficient composite doors manufactured to the highest quality standards. Choose from Traditional or Contemporary Styles to best suit your home.

We can also offer toplights and sidelights to accompany your door when required in either a matching composite side panel or glass options.

For disabled access we offer a Building Regulations Part M compliant aluminium threshold.



If an intruder snaps Ultion and breaks into your home we'll pay you £2000

Read all about Ultion on page 42.



#### How many times have you thought... have I locked my door?

We've all been there! With Kubu you'll never have to worry if your door is unlocked again.

Kubu uses smart and simple technology to monitor your lock in real time. You'll be able to check the status of your door no matter where you are, at any time of the day, right from the Kubu app on your phone.

All our doors can be equipped for Kubu smart - sensor technology. Simply visit www.kubu-home.com once your door is fitted, and you will never have to worry about whether you remembered to lock your door again. With Kubu say goodbye to uncertainty and hello to peace-of-mind.

#### Be sure it's secure



Peace-of-mind with a 10 Year **Security Guarantee and 10 Year Mechanical Warranty** 



**\*** Kubu gives me peace of mind: I can check if my daughter locked the door on her way out. **99** 





locked/unlocked)









the key.



of your doors.





that you look after

On all the doors









Kubu smart locks are only available on doors with Lever/Lever or L/Pad handles

## **Lock Position Options**

Sometimes the small details really make the difference. That's why we've even considered lock positions when it comes to creating the perfect door. Simply choose the option that best suits you to add the personal finishing touch.



The High Level Lock option allows you to place the lock higher up the door for all slam shut designs.

## Pull Bar Length Options\*\*

Big and chunky, small and dainty, the choice is yours. We have various pull bar lengths to let you add yet another personal stamp on your chosen door. Simply choose an option and we'll do the rest!



\*\*Pull bars will be fitted outside as standard with a thumbturn inside.

\*Cylinder position may vary depending on the size of the door and threshold choice as each door is bespoke and made to order. Images are for illustration purposes only. Check with your Installer for more details.



The Low Level Lock option places the lock in the central region of the door\*

## **Traditional Doors**

Traditional doors, replicating popular timeless designs, feature defined mouldings and realistic wood-grain embossing. Suitable for a variety of homes, these doors enhance entryway appearance. With a vast selection of styles, colours, and decorative glass options, they cater to diverse tastes. Furniture can be tailored, including the choice of finger pulls instead of standard lever handles.





Images in this brochure are for illustration purposes only. Frame styles may vary. Ask your installer for details.

## **Contemporary Doors**

Grained contemporary doors replicate modern timber door styles. With colour matching cassettes to frame the glass, they offer a range of modern designs with a wide choice of glazing options.

Many doors offer the option of central glazing or offset glazing on the hinge side.



## **Urban Doors**

The Urban range of modern doors has a smooth finish, creating a clean, modern look.

E	
ľ	
ľ	
ł	
	1

Urban Seminole 4 Page 7

#### Side Lights and Top Lights

For larger openings, we offer a range of sidelights and toplights to complement the composite door. With a multitude of frame options and decorative glass choices, sidelights and toplights are designed to be an integral part of the entrance system.



More information on page 38.



Augusta Page 33



Augusta Long Page 33



Seminole 4 Page 35





Urban Augusta Page 9



Urban Augusta Long Page 9

## **Urban Seminole 4**





**Urban Seminole 4** (Black) Cameo Glazing



Choose from either the patterned glazing options or a Pilkington obscured glass design. (Page 37)



Urban Seminole 4 (Slate) Deco Glazing



Urban Seminole 4 (Anthracite Grey) Midnight Black Glazing



(6)

(Silver Grey) Bullion Glazing



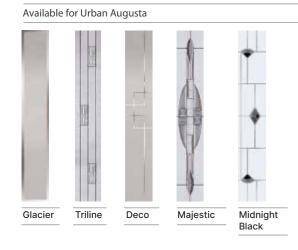
Urban Seminole 4 Shown In Blue With Edge Glazing

#### The urban door is a truly futuristic contemporary door with a smooth finish

Urban Seminole 4 Shown In Bahia Blue With Glacier Glazing

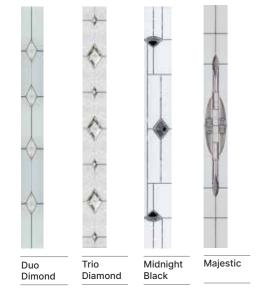
## Urban Augusta / Urban Augusta Long





Available for Urban Augusta Long







Urban Augusta Long (Anthracite Grey) Edge Glazing



Urban Augusta (Chartwell Green) Triline Glazing

Choose from either the patterned glazing options or a Pilkington obscured glass design. (Page 37)



Urban Augusta Long (Agate Grey) Trio Diamond Glazing



Urban Augusta (White) Deco Glazing



Urban Augusta Long Shown In Black With Majestic Glazing

#### Urban Augusta is a smooth futuristic door which allows plenty of light into your home

Urban Augusta Shown In Silver Grey With Glacier Glazing

## Carnoustie, Penina & Birkdale

#### **Our Most Popular Traditional Composite Doors**

Carnoustie



**Carnoustie** (Agate Grey) Majestic Glazing



**Penina** (Chartwell Green) Duo Diamond Glazing



Birkdale (Black) Grace Arch Glazing




Carnoustie (Moonshine) Cameo Glazing





Carnoustie Shown In Anthracite Grey with Edge Glazing

\*\* C 0



\* Only available with Carnousite door style

\*\* Only available with Penina and Birkdale door styles

Choose from either the patterned glazing options or a Pilkington obscured glass design (Page 37)

## **St Andrews**

Choose from either the patterned glazing options below or a Pilkington obscured glass design (Page 37)





Oasis

Trio Diamond

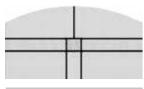




Edge

Majestic

Glacier



Tate





Cameo



St Andrews Shown in Moonshine with Majestic Glazing



St Andrews (Black) Edge Glazing

St Andrews (Anthracite Grey) Cameo Glazing



**St Andrews** (Chartwell Green) Trio Diamond Glazing and matching sidelight

#### The Charming St Andrews Solid Door, Perfectly Reminiscent of the 1930s





St Andrews (Twilight) Tate Glazing

St Andrews (Red) Oasis Glazing



## Riviera, Portrush & Sunburst

# Make a Statement with Our Stunning and Stylish Riviera, Portrush & Sunburst Doors



**Riviera** (Chartwell Green) Duo Diamond Glazing

Riviera



Portrush (Red) Grace Glazing



Portrush Sunburst (Sliver Grey) Clear Glazing\*



**Portrush Sunburst** (Agate Grey) Clear Glazing\*



Clear glazing with integral bar feature in Sunburst door replicates astragal bars.

\*Sunburst door only available with clear or obscure glass.

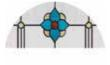



**Portrush** (Cotswold Blue) Tate Glazing



**Riviera** Shown In Blue with Oasis Glazing

Choose from either the patterned glazing options or a Pilkington obscured glass design (Page 37)



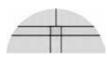



Oasis





Cameo





Tate





Midnight Black





Majestic

Grace


Edge





Duo Diamond







Trio Diamond





Glacier

16

## **Turnberry & Gleneagles**

# The beautiful and classic Turnberry & Gleneagles doors feature large windows that let natural light flood your hallway





Turnberry Shown In Chartwell Green with Tate Glazing

Choose from either the patterned glazing options below or a Pilkington obscured glass design (Page 37)



Gleneagles (Green) Trio Diamond Glazing

Gleneagles (Black) Tate Glazing



Turnberry (Bahia Blue) Grace Glazing



Gleneagles (Black) Cameo Glazing



Majestic



Glacier



Cameo



Edge



Trio Diamond



## Lytham & Lytham Grid


Choose from either the patterned glazing options below or a Pilkington obscured glass design (Page 37)





Tate


Majestic



Trio Diamond

Grace





Edge





Nordic

Cameo

Glacier



Enclosed Mini Blind

\*Lytham grid door only available with clear or obscure glass.



Lytham

Shown In Slate Grey with Nordic Glazing



Lytham (White) Enclosed Mini Blind Lytham (Azure) Tate Glazing





#### With its large glazed area, the Lytham lets light flood through



Lytham Grid (Anthracite Grey) Clear Glazing\*



Lytham (Green) Cameo Glazing

## GALLERY COLOUR COLLECTION

Our 37 premium colours have been created using state-of-the-art technologies used in the yacht industry.

## **TRENDING COLOURS**



Black Ash / Agate Grey Beck Brown

Black Ash/Beck Brown is the best match for Black foiled outer

Green



**STANDARD COLOUR COLLECTION** 



## **PREMIUM COLOUR COLLECTION**

Cream White	Clotted Cream	lrish Oak
Clay	Vanilla	Citrine
Marsala	Mulberry	Very Berry
Azure	Cotswold	Wedgewood
Caribbean Blue	Stormy Seas	Moonshine
Sage	Agate Grey	Silver Grey





Anthracite Grey



## Troon, Muirfield & Muirfield Solid





Muirfield (Black) Midnight Black Glazing



Troon (Victory Blue) Sycamore Glazing



Muirfield (Cotswold) Trio Diamond Glazing



Troon (Agate Grey) Grace Glazing



Troon

Shown In Chartwell Green with Midnight Black Glazing

Choose from either the patterned glazing options or a Pilkington obscured glass design. (Page 37)

23

#### A traditional 6 panel door with either 2 or 4 small glazing details












0









Midnight Black







Trio Diamond

-12-

Majestic

令

Grace



 $\sim$ 



 $\rightarrow$ 

Sycamore







Duo Diamond

T

谷









Tate





Nordic\*





Deco\*

24



\*Only available with the Muirfield Door

## Farmhouse Belfry & Farmhouse Belfry 3





Farmhouse Belfry (White) Bullion Glazing





Farmhouse Belfry 3 (Cotswold Blue) Cameo Glazing





Farmhouse Belfry (Rosewood) **Bullion Glazing** 

Farmhouse Belfry (Military Grey) Deco Glazing



Farmhouse Belfry Cameo Glazing



Farmhouse Belfry (Sliver Grey) Glacier Glazing



Farmhouse Belfry (Nimbus) Edge Glazing



Choose from either the patterned glazing options below or a Pilkington obscured glass design. (Page 37)

#### Opt for Heritage door furniture to achieve the look of a traditional door



Farmhouse Belfry Shown In Anthracite Grey with Edge Glazing

### Farmhouse Sunningdale & Farmhouse Solid

Φ Farmhouse Sunningdal



Farmhouse Sunningdale (Victory Blue) Duo Diamond Glazing



Farmhouse Solid



(Agate Grey)



Farmhouse Sunningdale (Slate Grey) Tate Glazing





Farmhouse Sunningdale (Green) Trio Diamond Glazing

Farmhouse Sunningdale (Nimbus) Cameo Glazing



Choose from either the patterned glazing options below or a Pilkington obscured glass design. (Page 37)



Farmhouse Solid (Rosewood)



Farmhouse Solid (Anthracite Grey)


#### For a more modern look, choose a stylish pull bar handle and matching escutcheons



Farmhouse Sunningdale Shown In Slate Grey with Sycamore Glazing

## Monza II - Solid, Augusta & Augusta Long

#### With its contemporary linear etch detailing, the Monza II is a stunning door available as a glazed or solid option





Monza II Solid Shown In Anthracite Grey

Choose from either the patterned glazing options or a Pilkington obscured glass design. (Page 37)



Monza II Augusta (Chartwell Green) Glacier Glazing

Monza II Augusta Long (Anthracite Grey) Triline Glazing

### Vilamoura

#### Give your home a contemporary twist with the Vilamoura and completely transform the look of your space







Vilamoura (Bahia Blue) Oasis Glazing

Vilamoura (Slate Grey) Triline Glazing



Vilamoura Shown In Cotswold with Glacier Glazing

Vilamoura Shown In Anthracite Grey with Majestic Glazing

#### Choose from either the patterned glazing options below or a Pilkington obscured glass design. (Page 37)





Majestic





Duo Diamond



1 

Triline



Oasis







+

 $\diamond$ 

Deco

Glacier

Grace

Trio Diamond Sycamore

+







Midnight

Black



 $\sim$ Cameo





Tate



Nordic



## Augusta & Augusta Long

#### With its simple slim glazed panel and parallel pull handle, the Augusta has a clean modern style

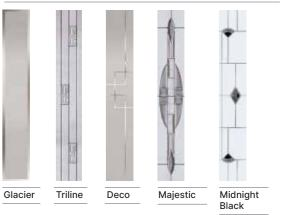


Shown In Agate Grey with Deco Glazing

Choose from either the patterned glazing options or a Pilkington obscured glass design. (Page 37)

33

Available for Augusta



Available for Augusta Long




## Seminole 4

#### A mediterranean style with four decorative lites allowing light to stream in without compromising your privacy




Seminole 4 (Shadow) Midnight Black Glazing

Seminole 4 (Moonshine) Cameo Glazing





Deco



Choose from either the patterned glazing options or a Pilkington obscured glass design (Page 37)

Triline

Nordic





Seminole 4 (Citrine) Sycamore Glazing



Seminole 4 Shown In Victory Blue with Nordic Glazing

Seminole 4 Shown In Bolero with Edge Glazing

## **Decorative Glass**

#### **Pilkington Obscure Patterns**



	C	on	npo	osi	te l	Doc	ors																		
Decorative Glass Design Availability	Birkdale	Carnoustie	Penina	Riviera	Portrush	Portrush Sunburst	Turnberry	Lytham	Lytham Grid	Troon	Muirfield	St Andrews	Gleneagles	F/House Belfry	F/House Belfry 3	F/House Sunningdale	Monza II Augusta	Monza II Augusta Long	Vilamoura	Augusta	Augusta Long	Seminole 4	Urban Seminole 4	Urban Augusta	Urban Augusta Long
Bullion	x	x	x	х	х	х	x	x	x	x	$\overline{\mathbf{M}}$	x	x	M	$\overline{\mathbf{M}}$	x	x	x	x	x	x	$\overline{\mathbf{M}}$	$\overline{\mathbf{M}}$	x	x
Duo Diamond	$\overline{\mathbf{M}}$	$\overline{\mathbf{M}}$	$\mathbf{V}$	$\overline{\mathbf{V}}$	$\mathbf{V}$	x	x	х	х	$\mathbf{V}$	$\mathbf{V}$	х	х	x	x	$\mathbf{V}$	x	$\mathbf{V}$	$\overline{\mathbf{M}}$	x	$\overline{\mathbf{V}}$	M	x	x	$\overline{\mathbf{M}}$
Oasis	$\overline{\mathbf{M}}$	$\overline{\mathbf{M}}$	$\mathbf{V}$	$\overline{\mathbf{M}}$	M	х	х	х	x	$\mathbf{V}$	M	M	x	x	x	$\mathbf{V}$	x	х	$\overline{\mathbf{M}}$	x	x	M	x	x	х
Grace	$\overline{\mathbf{M}}$	$\overline{\mathbf{V}}$	$\mathbf{V}$	$\mathbf{V}$	$\mathbf{V}$	х	$\mathbf{V}$	$\mathbf{V}$	x	$\mathbf{V}$	M	х	х	x	x	M	x	х	$\overline{\mathbf{M}}$	x	x	M	x	x	х
Glacier	х	$\overline{\mathbf{V}}$	x	$\overline{\mathbf{V}}$	$\overline{\mathbf{V}}$	х	$\mathbf{V}$	$\mathbf{V}$	x	$\mathbf{V}$	M	M	$\overline{\mathbf{M}}$	$\overline{\mathbf{M}}$	$\mathbf{V}$	M	$\overline{\mathbf{M}}$	$\mathbf{V}$	$\overline{\mathbf{M}}$	$\overline{\mathbf{M}}$	$\overline{\mathbf{V}}$	M	$\overline{\mathbf{M}}$	$\overline{\mathbf{M}}$	$\overline{\mathbf{M}}$
Nordic	x	$\overline{\mathbf{V}}$	х	х	х	х	х	$\overline{\mathbf{M}}$	х	х	$\overline{\mathbf{M}}$	x	x	x	х	х	x	$\overline{\mathbf{M}}$	$\overline{\mathbf{M}}$	x	$\overline{\mathbf{V}}$	M	x	x	$\overline{\mathbf{V}}$
Triline	$\mathbf{V}$	$\overline{\mathbf{V}}$	$\mathbf{V}$	х	х	х	х	х	x	х	$\overline{\mathbf{M}}$	х	х	x	x	x	$\mathbf{V}$	$\mathbf{V}$	$\overline{\mathbf{M}}$	$\overline{\mathbf{M}}$	$\overline{\mathbf{V}}$	M	x	$\overline{\mathbf{M}}$	$\overline{\mathbf{M}}$
Midnight Black	$\mathbf{V}$	$\overline{\mathbf{V}}$	$\mathbf{V}$	$\overline{\mathbf{V}}$	$\overline{\mathbf{V}}$	х	х	$\mathbf{V}$	x	$\mathbf{V}$	$\overline{\mathbf{V}}$	х	х	x	x	$\mathbf{V}$	$\mathbf{V}$	$\mathbf{V}$	$\overline{\mathbf{M}}$	$\overline{\mathbf{M}}$	$\overline{\mathbf{V}}$	M	$\overline{\mathbf{M}}$	$\overline{\mathbf{M}}$	$\overline{\mathbf{M}}$
Majestic	х	$\overline{\mathbf{V}}$	x	$\overline{\mathbf{V}}$	$\overline{\mathbf{V}}$	х	x	$\mathbf{V}$	x	$\mathbf{V}$	$\overline{\mathbf{V}}$	$\mathbf{V}$	$\mathbf{V}$	x	x	$\mathbf{V}$	$\mathbf{V}$	$\mathbf{V}$	$\overline{\mathbf{M}}$	$\overline{\mathbf{M}}$	$\overline{\mathbf{V}}$	M	x	$\overline{\mathbf{M}}$	$\overline{\mathbf{M}}$
Cameo	$\overline{\mathbf{M}}$	$\overline{\mathbf{M}}$		$\overline{\mathbf{M}}$	M	х	M		x	$\mathbf{V}$	M	M	M	$\overline{\mathbf{M}}$	$\mathbf{V}$	M	x	х	$\overline{\mathbf{M}}$	x	x	M	$\overline{\mathbf{M}}$	x	х
Edge	х	$\overline{\mathbf{V}}$	x	$\overline{\mathbf{V}}$	$\overline{\mathbf{V}}$	x	$\mathbf{V}$	$\mathbf{V}$	x	$\mathbf{V}$	$\overline{\mathbf{V}}$	M	$\mathbf{V}$	$\overline{\mathbf{M}}$	$\overline{\mathbf{M}}$	$\mathbf{V}$	x	$\mathbf{V}$	$\overline{\mathbf{M}}$	x	$\overline{\mathbf{V}}$	M	$\overline{\mathbf{V}}$	x	$\overline{\mathbf{M}}$
Trio Diamond	$\mathbf{\overline{M}}$	$\overline{\mathbf{V}}$	$\mathbf{V}$	$\overline{\mathbf{V}}$	$\overline{\mathbf{V}}$	x	x	$\mathbf{V}$	x	$\mathbf{V}$	$\overline{\mathbf{M}}$	$\mathbf{V}$	$\mathbf{V}$	x	x	$\mathbf{V}$	x	$\mathbf{V}$	$\overline{\mathbf{M}}$	x	$\overline{\mathbf{V}}$	M	x	x	$\overline{\mathbf{M}}$
Deco	$\mathbf{V}$	$\overline{\mathbf{V}}$	$\mathbf{V}$	х	х	x	x	х	x	x	$\overline{\mathbf{M}}$	x	x	$\overline{\mathbf{M}}$	$\mathbf{V}$	x	$\mathbf{V}$	$\mathbf{v}$	$\overline{\mathbf{M}}$	$\overline{\mathbf{M}}$	$\overline{\mathbf{V}}$	M	$\overline{\mathbf{V}}$	$\overline{\mathbf{M}}$	$\overline{\mathbf{M}}$
Sycamore		$\overline{\mathbf{M}}$	$\mathbf{V}$	x	x	x	x	x	x	$\mathbf{V}$	$\overline{\mathbf{M}}$	x	x	x	x	$\mathbf{V}$	x	x	$\overline{\mathbf{M}}$	x	x	$\mathbf{V}$	x	x	x
Tate		$\overline{\mathbf{M}}$	$\mathbf{V}$	$\overline{\mathbf{V}}$	$\overline{\mathbf{M}}$	x	$\mathbf{V}$	$\mathbf{V}$	x	$\mathbf{V}$	$\overline{\mathbf{M}}$	$\mathbf{V}$	$\mathbf{V}$	x	х	$\mathbf{V}$	x	$\overline{\mathbf{M}}$	$\overline{\mathbf{M}}$	x	$\overline{\mathbf{M}}$	$\mathbf{V}$	x	x	M
Enclosed Mini Blind	x	х	х	х	х	х	х		x	х	х	x	x	x	х	x	x	х	x	x	x	x	х	x	х

## **Glazed Sidelights and Toplights**

For our Glazed Sidelights, there is an option for a full glazed or a split glazed with a centre transom. Complementary glass is also available to match up with many of our decorative units.

All toplights and sidelights must be coupled to the composite door.

#### **Obscured Glass Options**



## **Door Furniture**

#### **Standard Range**

Standard Range **Colour Options** 



White Gold



Polished Smooth Black Chrome



Premium Antique Black Satin



PAS 24 Security

Letterplate



Lever\* Handle Default handle on all doors

**Balmoral Lever** 

\* Split spindle version available

Contemporary

Knocker



Standard

Letterplate



**Balmoral Lever** 



Spyhole

Brass)

(Chrome or

Urn Knocker

with spyhole (Optional)

Door sets with lever handles have a centrally set lock and hook locks close to the top and bottom.

All locks exceed current UK regulations and are made to high quality standards with ISO9001 and ISO14001 quality control.

Horsetail

Architectural

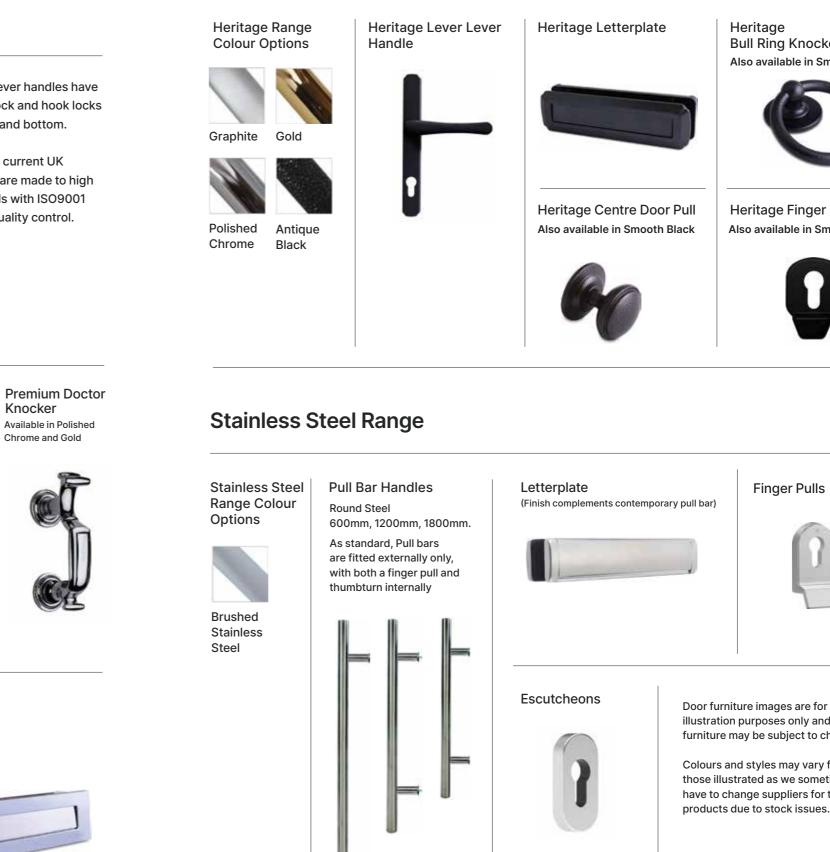
(Chrome, Graphite,

Gold, Antique Black)

Letterplate

Knocker

#### Heritage Range





39

Bull Ring Knocker Also available in Smooth Black



Heritage Finger Pull Also available in Smooth Black

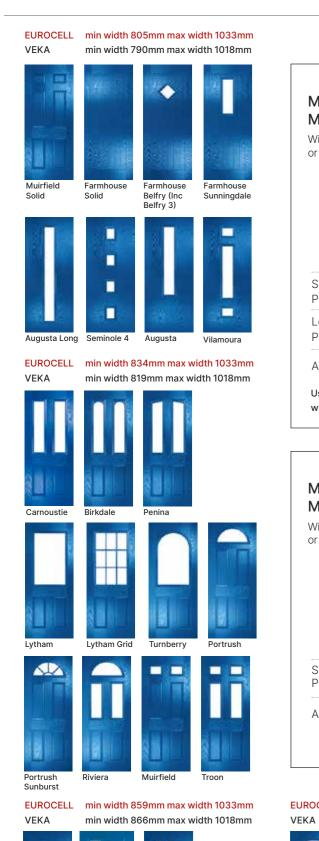


illustration purposes only and door furniture may be subject to change.

Colours and styles may vary from those illustrated as we sometimes have to change suppliers for these products due to stock issues.

#### Max/Min heights including Standard Outer frame heads

**MAXIMUM &** 



WINIMUM HEIGHT Without Frame Extenders or Cills	eurocell All together bette					
	Maximum Heights including standard outer frame	Minimum Heights including standard outer frame				
Std 80mm PVC threshold	2131mm	2031mm				
Low 65mm PVC threshold	2117mm	2017mm				
Ali. Low Threshold	2086mm	1986mm				
Using slim Composite Door of widths can be reduced by 29		verall minimum				

MAXIMUM & MINIMUM HEIGHT Without Frame Extenders or Cills	VERAS						
	Maximum Heights including standard outer frame	Minimum Heights including standard outer frame					
Std 68mm PVC threshold	2117mm	2017mm					
Ali. Low Threshold	2085mm	1985mm					

#### EUROCELL min width 881mm max width 1033mm min width 866mm max width 1018mm



The minimum widths shown are the very minimum we can supply a door at, however, this is dependant on the handle/lock options required. For Eurocell doors we do not recommend going below 830mm in slim 65mm outer frame or 859mm in the standard 80mm outer frame in any case.

Please contact your installer/ supplier for clarification

## Lockdown mode



Hidden locks engage when attacked

### 25% denser than iron





The hidden locks that secure your home when attacked are housed deep in the molybdenum core.

This is 25% denser than iron and gives extreme protection

#### Frame Colour **Options**

Additional colours and finishes available upon request.

Some colours may be special order depending on door opening direction and outerframe thickness. Please check with your installer/ supplier.

Frame colours may differ slightly from door colours.



41

Monza II Augusta

Monza II

Solid

Monza II Augusta Long

St Andrews

## **FITTED AS STANDARD**

# **Home Defence System**

### **Your Door The Weak Point**

Millions of doors in the UK can be opened quietly in under 10 seconds with normal tools.

Even the most secure multipoint hook mechanisms are disabled when the cylinder lock is snapped.

Securing your doors with Ultion defends your home from this and all other known attack methods.

74% of intruders go through the door

43% get through the door by forcing the lock

9/10 forced locks are snapped

## £2000 **GUARANTEE**

If an intruder snaps Ultion and breaks into your home we'll pay you £2000.

Register your lock for free www.ultion-lock.co.uk

#### **EXTERNAL**

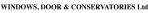
White White Ash Golden Oak Golden Oak Rosewood Rosewood Irish Oak Anthracite Grey Anthracite Grey Black Ash Black Ash Slate Grev Chartwell Green Cream White

#### INTERNAL

White White Ash Golden Oak White Rosewood White White Anthracite Grey White Black Ash White White White White

# **GALLERY**<sup>44</sup> **Composite Door** Collection







Unit 14 Stadium, Business Court, Lyon Road, Bletchley, Milton Keynes MK1 1EX Opening Hours: Mon - Fri: 9:00am - 5:00pm Sat: 10:00am - 3:00pm Sun: Closed

### 01908 639 666 www.gallagherandcropton.co.uk

09/23 V46. All images are for illustrative purposes only. Actual products and colours may vary. Please ask your Installer for further details. The content of this document, photographic reproduction and technical details remain the sole property of Listers Central Ltd, all rights reserved. It cannot be reproduced, in whole or in part, without explicit permission. Terms and conditions of sale apply, a copy of which is available on request.